#### **Attachment A**

Draft Amendment to the Outdoor Dining Guidelines



# Draft Outdoor Dining Guidelines



**Outdoor Dining Guidelines** 

September 2023

**Green Global Connected** 

Amended text shown in red underline

# Contents

01 Introduction	4
02 Outdoor dining approvals	7
03 Footway access	12
04 Outdoor dining areas	16
05 Outdoor dining furniture	19
06 Neighbourhood amenity	22
07 Responsibilities of the operator	24
08 Special areas for outdoor dining	26
Appendix 1 - Road area reallocated to outdoor dining	33
Appendix 2 – George Street South outdoor dining locations	35
Table of figures	
Figure 1 Central Sydney	10
Figure 2 A typical outdoor dining plan	11
Figure 3 Central Sydney laneways	12
Figure 4 - This clear path of travel is in a consistent location on the block and is predictable for pedestrians.	14
Figure 5 - This clear path of travel is in a consistent location on the block, and is predictable for pedestrians	14
Figure 6 - This clear path is not in a consistent location on the block, and is not predictable for pedestrians.	15
Figure 7 Clearances required around the outdoor dining area	a 17
Figure 8 - Barriers can only be used to enclose a licensed area where required by Liquor and Gaming NSW. These	

#### Draft Outdoor Dining Guidelines

guidelines	20
Figure 9 - These umbrellas have logos which meet the standards in these guidelines	20
Figure 10 - The arrangement of tables and chairs influences the noise generated from outdoor dining areas.	23
Figure 11 - Outdoor dining areas on the Cenotaph block of Martin Place	27
Figure 12 - French Bistro style Rattan chairs	27
Figure 13 - Umbrellas should be stone canopy with black pole and no logos, branding or advertising	28
Figure 14 - Minimum clearances for outdoor dining areas - George Street between Hunter Street and Bathurst Street, and Devonshire Street	30
Figure 15 - Approved outdoor dining areas for Llankelly Place	32

### 01 Introduction

#### Who can have outdoor dining?

The City of Sydney supports local restaurants, pubs and cafes by allowing outdoor dining.

Eligible businesses are 'food and drink premises' as defined in the local environmental plan, and prepare and sell food, drink or both for immediate consumption. This includes restaurants, cafes, takeaways, pubs and small bars.

#### Where these guidelines apply

These guidelines apply to all applications for outdoor dining on the footway and similar public spaces in the City of Sydney Local Government Area, except for the following NSW Government controlled areas:

- the Rocks
- Circular Quay
- Barangaroo
- Darling Harbour

For applications in those areas, please contact Property NSW.

- for footways or the Local Government Act 1993 for other public spaces
- provide guidance for the City in determining applications for use of the footway and other public spaces for outdoor dining.

There are eight parts to these guidelines:

- 1. Introduction outlines general information for outdoor dining applications.
- 2. Outdoor dining approvals has information on the approvals that are needed.
- 3. Footway access sets out requirements to leave enough room for pedestrians on the footway.
- The outdoor dining area provides information on suitable locations and sizes of outdoor areas.
- 5. Outdoor dining furniture has design requirements for furniture and other structures to be used in conjunction with outdoor dining; and on measures to protect the amenity of neighbourhoods.
- 6. Neighbourhood amenity details the matters that will be considered in deciding if the hours sought for outdoor dining are appropriate for neighbourhoods.
- 7. Responsibilities for the operator details the City's expectations for operators using public spaces for outdoor dining.
- 8. Special areas for outdoor dining gives more detailed guidance for nominated precincts.

#### How to use these guidelines

These guidelines:

- are to be read along with the City of Sydney's Outdoor Dining Policy
- provide information for the public and for applicants seeking to use the footway for outdoor dining under the Roads Act 1993

#### Draft Outdoor Dining Guidelines



#### Key terms

Term	Meaning
Clear path of travel	The area of the footway maintained for safe and equitable pedestrian circulation that is free from obstructions and assists in wayfinding and navigation. Also referred to as the continuous accessible path of travel, which is defined by the Australian Human Rights Commission as:
	An uninterrupted route to and within an area providing access to all features, services and facilities. It should not incorporate any step, stairway, turnstile, revolving door, escalator, hazard or other obstacle or impediment that would prevent it from being safely negotiated by people with disability.
Exempt development	Development that does not need development consent under the <i>Environmental Planning and Assessment Act 1979</i> , but which may still need some other approval. At the time of adoption, the <i>State Environmental Planning Policy (Exempt and Complying Codes) 2008</i> makes footway dining exempt development if it is:
	<ul> <li>a) carried out in accordance with an approval granted under section 125 of the Roads         Act 1993, including in accordance with any hours of operation to which the approval is         subject, and</li> </ul>
	<ul> <li>b) carried out in accordance with any approval granted under section 68 of the Local Government Act 1993.</li> </ul>
	c) not under an awning, or under an awning that is BCA-compliant.
Outdoor dining	Dining on the public footway, associated with an approved food and drink premises. Also sometimes referred to as footway dining or footway restaurant.
Public footway	That part of a road that is set aside or formed as a path or way for pedestrian traffic, whether or not it may also be used by bicycle traffic.
Food and drink premises	Food and drink premises are premises that are used for the preparation and retail sale of food or drink (or both) for immediate consumption on or off the premises, and includes any of the following–

#### Draft Outdoor Dining Guidelines

Term	Meaning
	(a) a restaurant or café,
	(b) a take away food and drink premises,
	(c) a pub,
	(d) a small bar.

# 02 Outdoor dining approvals

The City of Sydney will encourage and support well managed use of the footway. The City's footways are public land and an approval to use this land for outdoor dining is a requirement.

#### What approvals are required?

All outdoor dining requires an approval to use public land. At the City of Sydney, this is called a Footway Approval (Outdoor Dining).

Most outdoor dining will not need development consent. It will be 'exempt development' (see Key Terms) and will only need a footway approval from the City.

Outdoor dining that is not exempt development will also need development consent from the City.

If you are not sure which approvals you need, please talk to the City either at one of our Neighbourhood Service Centres, or by calling 9265 9333.

### Special precincts for outdoor dining

Some places have additional considerations when applying for outdoor dining. Applications for outdoor dining in a nominated special precinct are to be consistent with the detailed guidance in Section 8 of these guidelines. The following are nominated as special precincts:

- Martin Place from George Street to Pitt Street (the Cenotaph block)
- George Street
- Llankelly Place, Potts Point.

#### Change of operator

The legislation requires approvals for outdoor dining to be given to the operator of the business, and not to the business or the property.

This means, that when the operator of a business with approval for outdoor dining changes, the approval is no longer valid.

A new operator will need to get a new approval for outdoor dining.

## Compliance with outdoor dining approval

Operators must display the approval notice for an outdoor dining area in a prominent position and make it available to authorised City officers on request. It must clearly show the approved hours of operation and approved outdoor dining area.

Authorised City officers may order the removal of any items on the footway that are not part of the outdoor dining approval, or otherwise permitted under another approval or policy of the City.

# Revoking, suspending or amending an outdoor dining approval

Applicants should be aware that the City can revoke, suspend or amend an approval for outdoor dining if (but not limited to):

- the conditions of the approval are breached
- the use of the footway area for outdoor dining is causing public safety or public access to be compromised
- the footway area is needed for public works
- the footway area is needed for a special event
- the footway area is needed to manage an increase in pedestrians.

Where the City needs to revoke, suspend, or amend an approval for outdoor dining the approval holder will be given notice of the City's intention and will be given an opportunity to make representations to the City.

## Consultation and notification of outdoor dining applications

Public consultation on some outdoor dining applications can help identify problems that could arise during operation.

Notification requirements apply to new applications and amendments to existing approvals.

#### **Provisions**

- 2.1 Outdoor dining applications will be notified for public consultation:
- in Central Sydney (as shown at Figure 1), where the proposed area is more than 20 square metres
- outside of Central Sydney, where the proposed area is more than 10 square metres; or where proposed operating hours are prior to 7am, or after 10pm
- unless the application meets the criteria in 2.2 below.
- 2.2 Outdoor dining applications will not be notified where:
- there is an existing Footway Approval
- the application is to allow for change of operator of the Footway Approval, and
- there are no proposed changes to the terms of the Footway Approval, including operating hours and outdoor dining area.

- 2.3 Notification will be made through a notice on the premises, on the City's website, and via letter or digital service:
- for a period of 10 days; and
- within a 25-metre radius of the proposal.

#### Application requirements

Submitting correct documents with the outdoor dining application will support efficient assessment.

- 2.4 The following documents are required:
- a completed application form (available on the City's website)
- a request to the City for owner's consent for the use of Council-owned land
- a description of the proposed outdoor dining, including size and location of the proposed outdoor dining area and hours of operation
- colour images of the site and the surrounding context
- images, or a manufacturer's brochure, showing any furniture, umbrellas, heaters and the like
- a plan of the outdoor dining area (see below)
- an emergency contact number.

#### Outdoor dining area plan

An outdoor dining plan is to be easily understood and allow City officers to assess the outdoor dining application efficiently and effectively. A sample plan is shown at Figure 2.

- 2.5 An outdoor dining area plan should be to scale and with clearly marked dimensions, showing:
- the width of the pavement and the proposed outdoor dining area
- the location of the outdoor dining area on the footway, along with the associated premises, and neighbouring premises
- layout of the outdoor dining area, including its width, and also umbrellas, heaters and the like

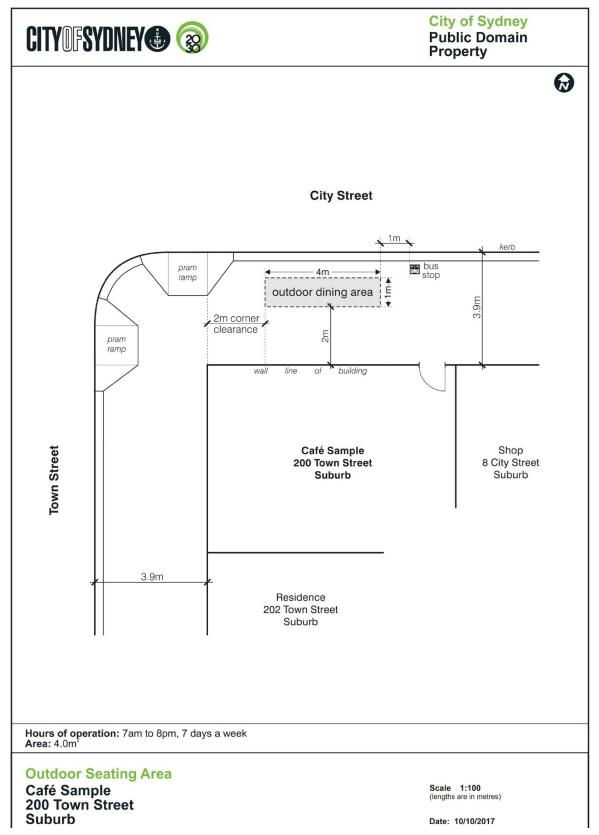
#### **Draft Outdoor Dining Guidelines**

- the location of any high tables where food and drink will be consumed while standing
- clearances around the outdoor dining area from trees, the kerb, street furniture, street signs and the like
- location of all existing street fixtures, including benches, trees, poles, bike parking rings, bins, heritage plaques and inscriptions and the like
- location of transport stops, taxi ranks, parking areas, loading zones, pedestrian crossings and street intersections (if any), and
- the location of all doorways and service openings.

Figure 1 Central Sydney



Figure 2 A typical outdoor dining plan



# 03 Footway access

The primary function of a public footway is to provide access to pedestrians and other users travelling along the street.

In some places, the footway may be too narrow or too busy to support a business use and also provide the clear path of travel required by these guidelines.

In these circumstances, the footway is not suitable for outdoor dining.

#### Clear path of travel

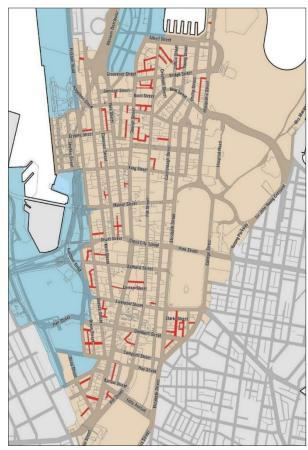
The City will ensure that the public footway continues to provide safe, dignified and equitable access to pedestrians and other users travelling along the street. To achieve this, the City will ensure a minimum clear path of travel is maintained to a suitable width before any business uses are considered.

#### **Provisions**

- 3.1 A clear path of travel is to be maintained on all public footways before other uses are considered.
- 3.2 The minimum width of the clear path of travel needs to be:
- 2 metres for streets
- 1.2 metres for Central Sydney laneways, as shown in Figure 3, and
- 4 metres in shared zones used by vehicles.
- 3.3 In areas of high pedestrian volume or where closeness to traffic might pose a safety risk, the City may:
- require a greater clear path than shown in 3.2 or

not allow outdoor dining.

#### Figure 3 Central Sydney laneways



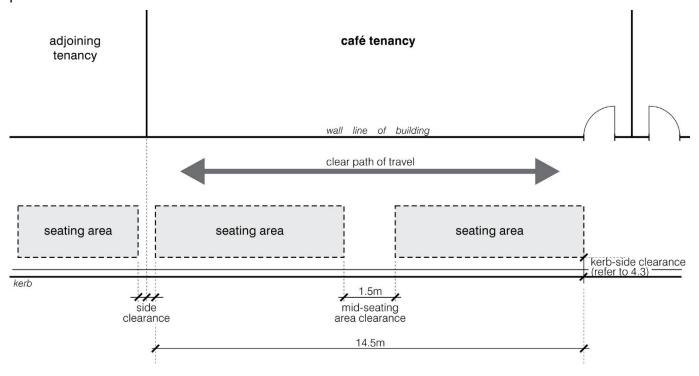
- 3.4 The City can require a clearance of less than 2 metres where:
- it can be shown that pedestrian safety will not be compromised and
- where activity such as outdoor dining is desirable.
- 3.5 The location of the clear path of travel is to be consistent and predictable for each street block.
- A consistent clear path is located on the same part of the footway for the length of the block.

#### **Draft Outdoor Dining Guidelines**

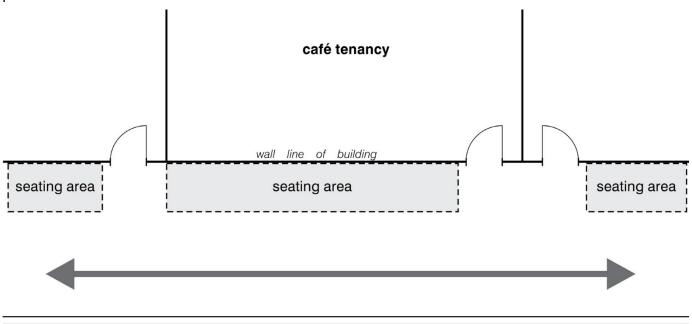
 A predictable clear path is one where the location can be anticipated by users based on either local knowledge of the street or environmental cues.

Figures 4 to 6 demonstrate a consistent and predictable clear path of travel.

**Figure 4** - This clear path of travel is in a consistent location on the block and is predictable for pedestrians.

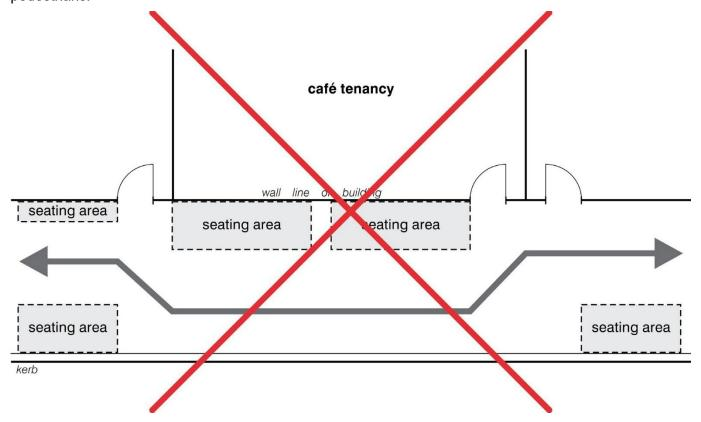


**Figure 5** - This clear path of travel is in a consistent location on the block, and is predictable for pedestrians



kerb

**Figure 6** - This clear path is not in a consistent location on the block, and is not predictable for pedestrians.



# 04 Outdoor dining areas

Outdoor dining areas are to provide a safe and enjoyable dining experience for customers, while keeping footways safe and accessible for all pedestrians.

In considering the size and location of an outdoor dining area, the first consideration will be the safe, dignified and equitable movement of pedestrians.

The location and size of an outdoor dining area will depend on:

- the location of adjacent outdoor dining areas
- the space required for outdoor dining furniture and the circulation of customers
- nearby infrastructure such as bus stops, trees and rubbish bins
- the amount of pedestrian and vehicle traffic at the location.

## Size and location of the outdoor dining area

#### **Provisions**

When applying for outdoor dining, applicants are to:

- 4.1 Allow enough room for furniture and customers, by keeping a minimum width of 0.8m for the outdoor dining area.
- 4.2 Maintain safety and circulation on public footways, by keeping outdoor dining areas clear of trees, bus stops, and service items such as parking meters, fire hydrants, drains and the like. The minimum clearances needed, shown at Figure 7 are:

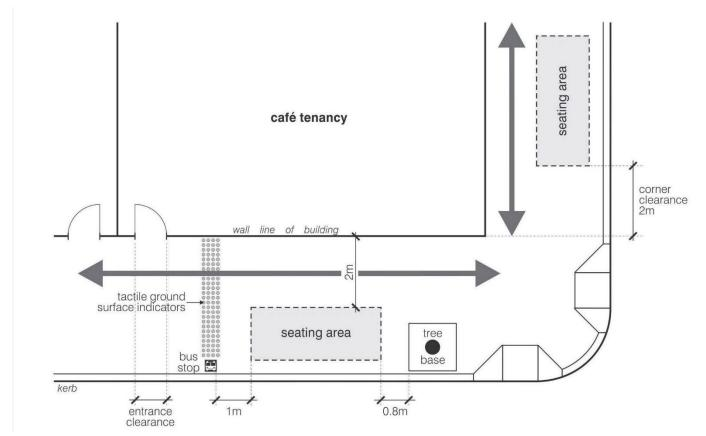
- 1 metre from a public transport stop, public transport access point, both ends of a bus zone or taxi stand
- 1 metre from any service object including fire hydrant, utility pit, grate, vents, drains, public seat, bike rack or ring, pay phones, parking meters, rubbish bins and the like
- 0.8 metres from any street tree pit or grate measured from the outside of the pit or grate
- 2 metres from the corner alignment of the building at street intersections
- 0.5 metres from any tactile ground surface indicators (TGSI)
- sufficient clearance to give safe, dignified and equitable access to buildings
- not obstructing or impeding access to fire escapes and emergency exits.
- 4.3. Applicants cannot apply for outdoor dining approval for an area that is not immediately outside their tenancy (for example, outside of a neighbouring premises).

#### Toilet facilities

#### **Provisions**

4.4. The application should demonstrate that acceptable toilet facilities are available in the premises to which the outdoor dining approval relates.

Figure 7 Clearances required around the outdoor dining area



## Special clearances for outdoor dining at the kerb

When applying for outdoor dining towards the kerbside of the footway, it is important to consider the safety of patrons from traffic, and to allow room for access to cars parked along the kerb.

#### **Provisions**

- 4.5 Applicants should leave the following clearances from the kerb:
- 2 metres when next to a state classified road, or traffic moving at 20km/hour or more
- 1.5 metres when next to an accessible parking spot
- 0.9 metres when next to a loading zone
- 0.6 metres when next to normal parking conditions, or next to traffic moving at 20km/hour or less
- 0.5 metres from the edge of a cycleway
- 4.6 Applicants should leave the following clearances around their outdoor dining areas:
- 0.25 metres side clearance at the side boundary of the footway area immediately in front of your building. This is to create a gap between adjacent outdoor dining areas.
- 1.5 metre mid-area clearance to for dining areas longer than 12 metres, to allow access to the street.

#### Other public spaces

When applying for outdoor dining on a public space that is not the footway, such as a pedestrianised road or small plaza or park, it is important to ensure the outdoor dining does not interfere with the intended public use and enjoyment of that space.

- 4.7 The location and extent of the outdoor dining area should ensure that:
- A minimum 2m clear path of travel parallel to the building line is provided consistent with section 3 of these Guidelines
- The seating is only on one side of the clear path of travel
- Important pedestrian and cycle connections and desire lines through the space are maintained
- Access to sufficient public seating is maintained during peak times of public activity in the space
- The outdoor dining does not substantially encroach upon the area used for typical and common community activities in the space
- The outdoor dining can be conveniently serviced without impacting on the accessibility and public use of the space
- In spaces that are sometimes used for community events it may be necessary to limit either the location, extent or time of the outdoor dining to ensure that community events can operate successfully.
- 4.8 Applicants should ensure that the following additional special clearances are provided:
- 0.3m when next to a garden bed, lawn edge or retaining wall

# 05 Outdoor dining furniture

Outdoor dining areas are to make a positive contribution to the character of the City's streets and public spaces. They are to appear as temporary uses of the public domain, not as permanent fixtures.

An outdoor dining set-up can contain a variety of items – tables, chairs, umbrellas and heaters. Care needs to be taken that streets do not become cluttered and obstructed through the placement of furniture and other items.

Streets that are physically and visually cluttered make business identification and general wayfinding more difficult and detract from the street attractions. Signage, branding and advertising can all add to visual clutter and take away from the positive characteristics of the street.

The choice of furniture, including tables, chairs, and umbrellas are to reflect and build on the existing character of the local area.

Barriers around outdoor dining areas give the appearance that the public space has been privatised and become an obstacle to access and movement and generally not supported. As much as possible, outdoor dining areas are to remain open and inviting.

High tables, such as bars, shelves and cocktail tables, may be provided for patrons to consume food and drink while standing.

#### Furniture and other items

- 5.1 Any furniture or other items that form part of the outdoor dining set-up should be described in the application for outdoor dining and approved by the City.
- 5.2 All furniture and other items:

- are to be located within the approved outdoor dining area
- should not have permanent fixings
- should be removed and stored safely outside of outdoor trading hours.
- 5.3 The City encourages the design and range of furniture for outdoor dining areas to:
- demonstrate diversity and innovation
- reflect the character of the buildings and permanent elements of an area
- have an open appearance
- minimise clutter.
- 5.4 Seating, including chairs, stools, benches tables and the like are to:
- be safe for users and not have any sharp edges, hinges or other moving parts that could cause a hazard to users
- allow access for all users, including those who use wheelchairs or mobility aids
- be non-reflective
- be strong, durable, weather resistant and designed for commercial outdoor use
- not damage the footway and City property
- be able to be readily removed and stored within the associated premises
- be generally consistent with the character of the area.
- 5.5 Furniture and other items must have a colour and luminance contrast of at least 30% to the street, to allow them to be identified by pedestrians with low-vision. For example, bright, reflective furniture on a dark, matte, street surface.

**Figure 8** - Barriers can only be used to enclose a licensed area where required by Liquor and Gaming NSW. These barriers have logos which meet the standards in these guidelines



#### **Barriers**

#### **Provisions**

- 5.6 Barriers which enclose the outdoor dining area, or which separate it from the pedestrian footway, are not permitted.
- 5.7 Barriers are only permitted for licensed premises where Liquor and Gaming NSW have conditioned the licence with a requirement to have a barrier.
- 5.8 Side, or 'end', barriers which separate one outdoor dining area from an adjacent outdoor dining area are permitted.
- 5.9 Where barriers are used, they must:
- have a maximum gap of 150mm from the pavement to the underside of the barrier
- not be a rope or chain.

**Figure 9** - These umbrellas have logos which meet the standards in these guidelines



### Umbrellas, canopies and the like

- 5.10 Umbrellas are not permitted where an outdoor dining area has shelter from a building awning.
- 5.11 Where umbrellas are used, they must have a height clearance of 2 metres from the ground for pedestrian movement and safety.
- 5.12 Umbrellas should be:
- Square, to take up the least possible space
- Fabric or matte-finished.
- 5.13 Umbrella bases should be safe, simple and compact to avoid causing a trip hazard for pedestrians.
- 5.14 Where there is more than one umbrella, they should be of a single solid colour.
- 5.15 Drop-down blinds, enclosures and canopies are not permitted. Umbrellas connected together by zippers or similar means are considered a canopy.

#### **Outdoor heaters**

#### **Provisions**

- 5.16 Outdoor heaters will only be approved where the safety of people and property is not compromised.
- 5.17 Outdoor heaters should turn off automatically if overturned to prevent injury to patrons and damage to property.
- 5.18 Outdoor heaters should be turned off when the outdoor dining area is not in use.
- 5.19 Outdoor heaters should be stored safely within the premises when not in use.

Note: Australian Standard AS/NZS 1596:2008, The Storage and Handling of LP Gas gives advice on storing outdoor heaters.

#### Signage and branding

- 5.20 The name, logo and other branding of the food or drink premises or an associated product may be placed on an umbrella, or barrier where permitted by provisions 5.7 or 5.8, only if it:
- involves only one product or business name being advertised in each outdoor dining area
- is a minor and ancillary element of the design, comprising no more than one third of the surface area and does not have an adverse impact on the appearance of the outdoor dining area or the streetscape.
- 5.21 No other advertising signage will be permitted.
- 5.22 Sandwich boards, A-frame signs and the like will not be permitted in outdoor dining areas.

# 06 Neighbourhood amenity

Outdoor dining brings many benefits to our streets – from the economic benefits of thriving local businesses to opportunities for informal social meetings and interactions.

Many outdoor dining areas are on streets where businesses and residents are mixed, and many residents enjoy their local cafes and restaurants. Where outdoor dining areas are close to homes, care needs to be taken to ensure residents can continue to enjoy the amenity of their neighbourhood.

The City has found that seating arrangements can affect the noise generated. Larger tables of more than four people can lead to louder conversations and potential disturbances for neighbours while smaller tables with chairs side by side facing the road tend to generate the least noise.

Notes: Applications for extended operating hours will be subject to the same trial period process specified in Sydney Development Control Plan 2012 - Section 3.15 Late Night Trading Premises Management.

#### Hours of operation

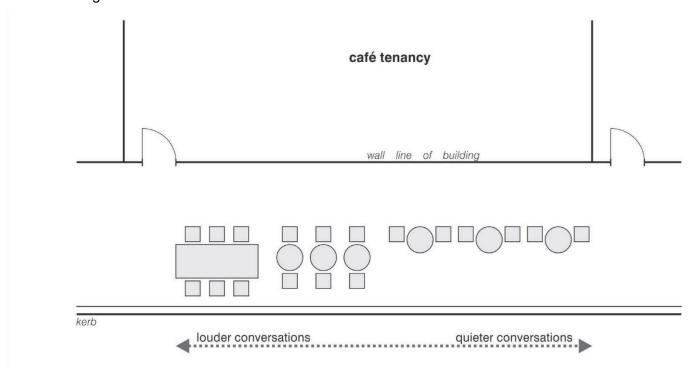
#### **Provisions**

6.1 Operating hours for outdoor dining areas will generally follow the outdoor trading hours in the Sydney Development Control Plan 2012 – Section 3.15 Late Night Trading Management.

6.2 In considering operating hours for outdoor dining, the City will assess:

- how close an outdoor dining area is to nearby dwellings and other noise sensitive uses
- the size of the outdoor dining area.
- 6.3 The City may approve alternative hours of operation and size of area, to allow outdoor dining that will not have an adverse noise impact on the neighbourhood.

**Figure 10** - The arrangement of tables and chairs influences the noise generated from outdoor dining areas.



#### Music

#### **Provisions**

6.4 Entertainment and amplified music are not permitted in outdoor dining areas.

#### Seating arrangements

#### **Provisions**

6.5 The City may require smaller tables and chairs to face towards the road to reduce noise.

6.6 The City may require standing tables, bars and shelves to be located in areas less sensitive to noise.

#### Lighting

#### **Provisions**

6.7 The City may consider the installation of private lighting for outdoor dining areas that are approved to operate outside daylight hours, provided:

- the safety and amenity of patrons, the general public and road users is maintained
- it does not reduce the amenity or safety of other uses in the area as a result of glare or light spillage
- it is to be located wholly within the outdoor dining area
- electrical cabling is discreet and does not create trip hazards.

Note: Any lighting should be designed to comply with AS 3000, AS 1158, AS 4282 1997 Control of Obtrusive Effects of Outdoor Lighting, and The City of Sydney Lights Code.

# 07 Responsibilities of the operator

The City encourages well managed outdoor dining that contributes in a positive way to the character of the City and its public spaces. Use of public space, including the footway, brings responsibilities for the operator.

Conditions of the footway approval will include:

Note: Application fees and public land rental costs for outdoor dining areas are outlined in the City of Sydney Schedule of Fees and Charges. The rates can change each financial year, and the latest schedule is available on the City's website. The ongoing rent will depend on the location and size of the outdoor dining area.

## Protection of Council-owned property

7.1 An operator will be required to lodge a security deposit to pay for any necessary repairs resulting from damage to the footway caused by the operation of an outdoor dining area.

Notes: The details of any required security deposit will depend on the proposal and will be outlined in any approval. Typically, it is the greater of \$500.00 or three-month rental, and must be paid before the operator can use the footway. It may be used to: repair damage caused by operation of an outdoor dining area; remove private fittings fixed to the footway by an operator; or cover any outstanding money owed to the City after the operation has permanently ceased.

### Rental fee to occupy the public space

7.2 Approval will be subject to a condition that a rental fee will be paid for the use of the footway.

7.3 The fee due is set out in the City's fees and charges and will be due annually at the rate applicable for that year.

#### Public liability insurance

7.4 An operator will be required to obtain and maintain a public liability insurance policy with an insurer acceptable to the City, to cover any legal liability of property damage and personal injury to the public.

Note: The details of any required insurance policy will depend on the proposal and will be outlined in any approval. Typically, operators need to provide cover to a minimum value of \$10M, or \$20M on state managed roads. The insurance company will need to provide certificate of currency to the City before the operator can use the footway and annually thereafter.

#### Display of approval

7.5 A copy of the approval and plan is to be kept on premises, displayed in a prominent position and be produced on request to authorised City officers.

#### Management requirements

7.6 An outdoor dining area is to operate in accordance with the conditions of the approval.

- 7.7 Outdoor dining, including furniture, must be within the approved outdoor dining area.
- 7.8 All patrons are to vacate the approved outdoor dining area and all structures are to be removed from the seating area and stored within the premises before the closing time specified or as otherwise agreed in the approval.
- 7.9 Patrons must be able to consume food and drink in outdoor dining areas at all times and they are not to be nominated as being for smoking purposes.
- 7.10 Patrons must eat or drink while seated unless standing at a high table, such as a bar, shelf or cocktail table.
- 7.11 Outdoor dining areas on the kerb side adjacent to a clearway or bus lane will be required to cease operations while the clearway or bus lane is in operation and store tables and chairs off the public footway.
- 7.12 An updated plan of management for a pub or small bar may be required if some or all of the proposed outdoor dining area is not visible from within the premises. If an update is required, the City will impose a condition of approval to update the plan of management within three months following the footway approval.

Note: Applicants may be required to demonstrate acceptable storage arrangements in the application for outdoor dining on the footway, particularly where the hours of operation for the premises are greater than those for the outdoor dining area.

#### Maintenance

- 7.13 The outdoor dining area and furniture and other items associated with the outdoor dining are to be:
- kept clean and maintained in good order suitable for their purpose
- positioned and used as required when the outdoor dining area is in use
- not be permanently fixed unless specific
- permission is given
- removed and stored away from public areas when the dining area is not in use.
- 7.14 Waste and litter is to be well managed by:

- removing waste promptly from the outdoor dining area
- disposing of any waste properly (public litter bins are not to be used for the disposal of waste from outdoor dining areas)
- not using disposable tableware in the outdoor dining area.

Notes: Additional management requirements may form part of any approval depending on the nature of the actual proposal and its location. The City encourages the separation and recycling of waste.

# 08 Special areas for outdoor dining

Some public spaces have special characteristics that require more detailed guidelines for outdoor dining. This section contains detailed guidelines for special areas.

#### Martin Place

Martin Place is Sydney's premier civic space. It holds formal and informal gatherings and events; is a site for festivals including Vivid; and is the annual location for Sydney's Christmas tree and celebrations.

Importantly, the Cenotaph is also located at Martin Place, and is the focus not just of ANZAC Day memorial events, but of many other commemorative events throughout the year. The NSW Returned Services League are the custodians of the Martin Place Cenotaph. The Cenotaph is on Crown land.

Outdoor dining is one component of wider plan to make Martin Place a high quality unified civic space that is lively and activated. It is to be a unique destination in Sydney that is respectful of its cultural and built heritage significance.

Any outdoor dining is to be in keeping with this significant civic setting and is to be respectful of the dignity of the Cenotaph. The design of outdoor dining areas is to be recessive in appearance, and to complement the sandstone heritage buildings along the edge of Martin Place.

Martin Place is a significant pedestrian thoroughfare, and any outdoor dining should not compromise pedestrian safety and comfort.

Note: Martin Place between George Street and Pitt Street is Crown land, identified as Reserve 88056. The City of Sydney has all care, control and management responsibilities for the land under the Crown Land Management Act 2016. A licence and approval under the Crown Land Management Act is required for outdoor dining on this part of Martin Place.

#### Provisions – Cenotaph block (George and Pitt Streets)

#### **Respecting the Cenotaph**

- 8.1 The outdoor dining area will not operate during times identified by the NSW Returned Services League as memorial or commemorative event times. These times will be provided to operators by the NSW Returned Services League at the start of each year.
- 8.2 The NSW Returned Services League will provide training and information to operators and their staff, to promote understanding of and respect for the significance of the Cenotaph.
- 8.3 The applicant is to prepare a Plan of Management to detail measures to be implemented to:
- identify and manage behaviour that in the opinion of the NSW Returned Services League is inappropriate for the Cenotaph block
- manage complaints about behaviour, or requests from the NSW Returned Services League to manage inappropriate behaviour.
- 8.4 The applicant is to demonstrate they have undertaken consultation and sought support from the NSW Returned Services League for the Plan of Management.
- 8.5 The City will consider the views of the Returned Services League of NSW when assessing the Plan of Management.

STREET approx. 16.5m approx. 16.5m between poles between poles seating area seating area north side CENOTAPH south side **PLACE MARTIN** seating area seating area 4m GEORGE PITT existing smart poles

Figure 11 - Outdoor dining areas on the Cenotaph block of Martin Place

#### The outdoor dining area

- 8.6 Outdoor dining is only allowed within the areas shown on Figure 11. Outdoor dining must be in association with a food and drink premises on the same side either the north or the south of Martin Place as shown in Figure 11.
- 8.7 All items in the outdoor dining area are to be temporary and portable, and stored indoors outside of approved service hours.
- 8.8 The outdoor dining area is to leave a 4-metre clear path of travel for pedestrians, as measured out from the building line on either side of Martin Place.

#### Tables and chairs

- 8.9 Chairs and tables are to be:
- uniform in style and design
- hardy and sturdy to resist wind gusts
- of metal or quality timber frame construction and not plastic
- stackable or foldable for ease of storage and readily removed.
- 8.10 Chairs should be 'French Bistro' Rattan type chair, with the colour to be natural, brown or red (as shown in Figure 12).
- 8.11 Tables should be 'French Bistro' Rattan type to match the chairs or are to have white tablecloths.

- 8.12 Standing tables are not permitted in this area.
- 8.13 Any variations to these specifications are to:
- respect the heritage setting
- have the approval of the City's Director of City Planning, Development and Transport.

Figure 12 - French Bistro style Rattan chairs



#### **Umbrellas**

- 8.14 Umbrellas should be spaced so as to be recessive in appearance avoiding visual dominance of the adjacent heritage buildings.
- 8.15 The dimensions of the umbrellas should be:
- for the canopy, not more than 2500mm x
   2500mm with an overall height not higher than 3000mm
- for the canopy clearance, not less than 2200mm measured from the lowest edge to the pavement.
- 8.16 The finish of the umbrella should be:
- stone for the canopy, as shown in Figure 13
- matte black for the pole and frame.
- 8.17 Umbrellas should be properly secured in place to prevent blowing over in strong winds. In-ground sleeves are encouraged within the designated outdoor dining areas.
- 8.18 Logos, branding or advertising is not permitted on umbrellas.
- 8.19 Any variations to these specifications are to:
- respect the heritage setting
- have the approval of the City's Director of City Planning, Development & Transport.

**Figure 13** - Umbrellas should be stone canopy with black pole and no logos, branding or advertising



#### **Barriers**

- 8.20 Barriers which enclose the outdoor dining area are not permitted.
- 8.21 Barriers are only permitted for licensed premises where Liquor and Gaming NSW have conditioned the licence with a requirement to have a barrier. These barriers:
- should not contain any logos, advertising or other graphics
- are to be black matte finish or "Metropolitan Bronze" powder coat
- must not exceed 900mm in height.

Bespoke designs for barriers may be supported, subject to approval by the City's Director of City Planning Development & Transport.

#### **Waiter stations**

- 8.22 Waiter stations are permitted only where it can be demonstrated they are essential to the safe operation of outdoor dining areas, for instance in areas of very high pedestrian traffic.
- 8.23 Waiter stations should be:
- mobile and stored indoors outside of approved service hours
- designed to be unobtrusive and of minimalist appearance, free of any signage, advertising, logo or branding
- contained wholly within the approved outdoor dining area.

#### George Street

The vision for George Street is as the focus of public life in Central Sydney, a central spine connecting the three future civic squares at Circular Quay, Town Hall and Central Station.

The light rail and wide footways are vital to George Street's movement role, while street furniture and outdoor dining will help establish George Street as a place for people to stop, enjoy and visit.

The plan for outdoor dining in George Street identifies locations where outdoor dining can be safely accommodated alongside the light rail corridor and busy intersections, and the requirements for furniture and barriers ensure outdoor dining supports the role of George Street as a public place.

These controls apply to George Street between Hunter Street and Bathurst Street, and George Street between Bathurst Street and Railway Square. Outdoor dining on Devonshire Street, Surry Hills is also covered by these provisions.

#### **Provisions**

#### Outdoor dining areas – Hunter Street to Bathurst Street, and Devonshire Street

8.23 Outdoor dining may be permitted in any location as long as it maintains the following minimum clearances:

- 3.6 metre clear path of travel from the building line
- 2 metres from the rear of light rail stops; and
- 3.2 metre clearance from light rail dynamic kinematic envelope (if known); or
- 2.3 metre clearance from the outer edge of the stone tactile indicator strip next to the light rail tracks.

Figure 14 shows the minimum clearances.

#### Outdoor dining areas – Bathurst Street to Railway Square

8.24 Outdoor dining is only permitted in the locations identified in the maps in Appendix 2.

#### **Tables and chairs**

8.25 Tables and chairs are to be:

- uniform in style and design
- hardy and sturdy to resist wind gusts

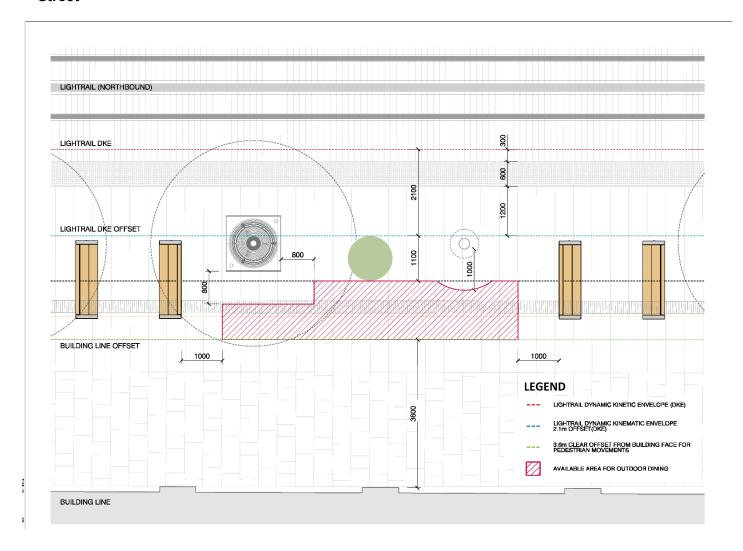
- of metal or quality timber frame construction and not plastic
- stackable or foldable for ease of storage and readily removed.
- 8.26 Chairs should be 'French Bistro' Rattan type chair as shown in Figure 12.
- 8.27 Tables should be 'French Bistro' Rattan type to match the chairs.
- 8.28 Any variations to these specifications are to:
- respect the civic setting
- have the approval of the City's Director of City Planning Development & Transport

#### **Barriers**

- 8.29 Barriers which enclose the outdoor dining area, or which separate it from the pedestrian footway, are generally not permitted.
- 8.30 Barriers are only permitted for licensed premises where Liquor and Gaming NSW have conditioned the licence with a requirement to have a barrier. These barriers:
- should not contain any logos, advertising or other graphics
- are to be black matte finish or "Metropolitan Bronze" powder coat
- not exceed 900mm in height;

Bespoke designs for barriers may be supported, subject to approval by the City's Director of City Planning Development & Transport.

Figure 14 - Minimum clearances for outdoor dining areas - George Street between Hunter Street and Bathurst Street, and Devonshire Street



#### Llankelly Place

The City supports outdoor dining in Llankelly Place as part of a strategy to increase activation of the laneway.

Outdoor dining in Llankelly Place may require some negotiation between business operators to ensure that there is equitable access to outdoor dining opportunities, and an acceptable clear path of pedestrians.

- 8.23 Outdoor dining is acceptable within the areas identified on Figure 15.
- 8.24 New outdoor dining areas not shown on Figure 15 can be approved provided that:
- a consistent and predictable clear path of travel is provided and maintained, to a minimum width of 1.2 metres.

Figure 15 - Approved outdoor dining areas for Llankelly Place



# Appendix 1 - Road area reallocated to outdoor dining

#### Criteria for road reallocations

The City is working with businesses to use onstreet car parking spaces for outdoor dining until 31 December 2024.

Council will limit the period of approval for outdoor dining on the road area until 31 December 2024.

Applicants are encouraged to apply for outdoor dining before an application for reallocation of the road area to outdoor dining.

This section includes criteria for where the road area can and cannot be reallocated for outdoor dining.

#### **Provisions**

- 9.1 Areas that are unsuitable for outdoor dining include:
- Bus stops and bus zones
- Roads with speed limits of more than 50km/h
- Clearways
- Parking areas for Australia Post, police, fire, ambulance or car share
- No stopping zones
- Bike lanes
- Accessible parking
- In-road fire hydrant

There may be other types of parking space that are not suitable.

All applications are considered on a case-bycase basis due to the complexity of the City's streets, and the specific context of individual locations, parking restrictions, neighbouring businesses and the road environment.

9.2 The City can revoke, suspend or amend an approval for outdoor dining if the road area has not been used by patrons of the business over a four week period.

#### The outdoor dining area

- 9.3 Space reclaimed by the City from the road area may be used for outdoor dining if the area is protected by vehicle-proof barriers appropriate to the speed of traffic.
- 9.4 The City may reduce the clearances from the kerb or carriageway on a classified road provided the area is protected by vehicle-proof barriers suitable to the speed of the road.
- 9.5 In addition to clearances identified in Section 4, applicants should leave a 0.5 metre clearance from the base of the concrete barrier to all furniture and equipment for reallocated road space.

9.6 The outdoor dining area on the reallocated road area may extend beyond the alignment of the business tenancy provided:

- it is to be continuous except for mid-area clearances under clause 4.6
- it is not in front of another food and drink premises, and
- the space in front of a non-food and drink premises is equally shared with any other food and drink premises that adjoins the non-food and drink premises.

9.7 Use of the road area for outdoor dining may be considered across the frontage of adjacent vacant retail tenancies, however approvals may be amended by the City if that vacant tenancy becomes occupied by a food and drink premises.

### Assessing local access and loading

#### **Principles**

9.8 Balance the reallocation of kerb side road space (on street parking) for outdoor dining with the need to maintain access to other businesses and access to residential parking, particularly in the following circumstances:

- in high-density mixed-use areas where there is a need to balance business and resident on street parking
- in areas where the cumulative impact of reallocating roadway space will unreasonably impact vehicle access to the commercial area and access to residential parking
- in areas where significant concerns, objections and complaints have arisen due to existing road space dining sites, and
- in areas where there is a high occurrence and concentration of approved road area outdoor dining.

# Appendix 2 – George Street South outdoor dining locations

Please refer to the City of Sydney's website at <a href="https://www.cityofsydney.nsw.gov.au/council-governance-administration/outdoor-dining-guidelines">https://www.cityofsydney.nsw.gov.au/council-governance-administration/outdoor-dining-guidelines</a>